

Global Leader in Small Satellites



Chris Hollod Co-CEO & Director, Tailwind Two

Overview of Tailwind Two Acquisition Corp. ("TWNT")

Tailwind at a Glance

- Built by founders and operators, for founders and operators
- TWNT holds approximately \$345 million cash in trust
- Has privately invested in the space industry over the last five years

Representative Space Sector Investments



plànet.

Management







Matt Eby Co-CEO, CFO & Director

Co-Founder and Managing Partner of **Tengram** Capital Partners





Source: TWNT management.

Note: Representative Space Sector Investments and previous private investments in the space industry represent investments ov erseen by Tailwind management and Board members.



Summary Transaction Overview

Target Overview •

- Terran Orbital Corporation ("Terran" or the "Company") is a leading small satellite innovator
- Vertically integrated manufacturing and planned constellation operator with proven track record of execution
- Pioneering one of the world's most advanced Earth Observation constellations to change the way we see the Earth

	•	Tailwind Two Acquisition Corp. (NYSE: TWNT) is a publicly listed special purpose acquisition company with ~\$345 million of cash held in trust
	•	Transaction is expected to be supported by the following capital commitments:
Transaction Funding ¹		Proposed ~\$50 million PIPE at \$10.00 per share

- Up to \$150 million of new money commitments from Francisco Partners in a term loan facility to provide incremental liquidity
- Up to \$50 million partial rollover of existing senior secured facility from Lockheed Martin ("LMT") and Beach Point Capital ("BPC")

Valuation²

- Pro forma enterprise value of ~\$1.6 billion
- Implies highly attractive valuation relative to peers

Capital Structure² • Terran equity holders are rolling 100% of their equity in the transaction

• Post-transaction, Terran will have up to ~\$330 million in cash to fund growth and build out its Earth Observation constellation

No additional near-term capital needs expected prior to achieving profitability

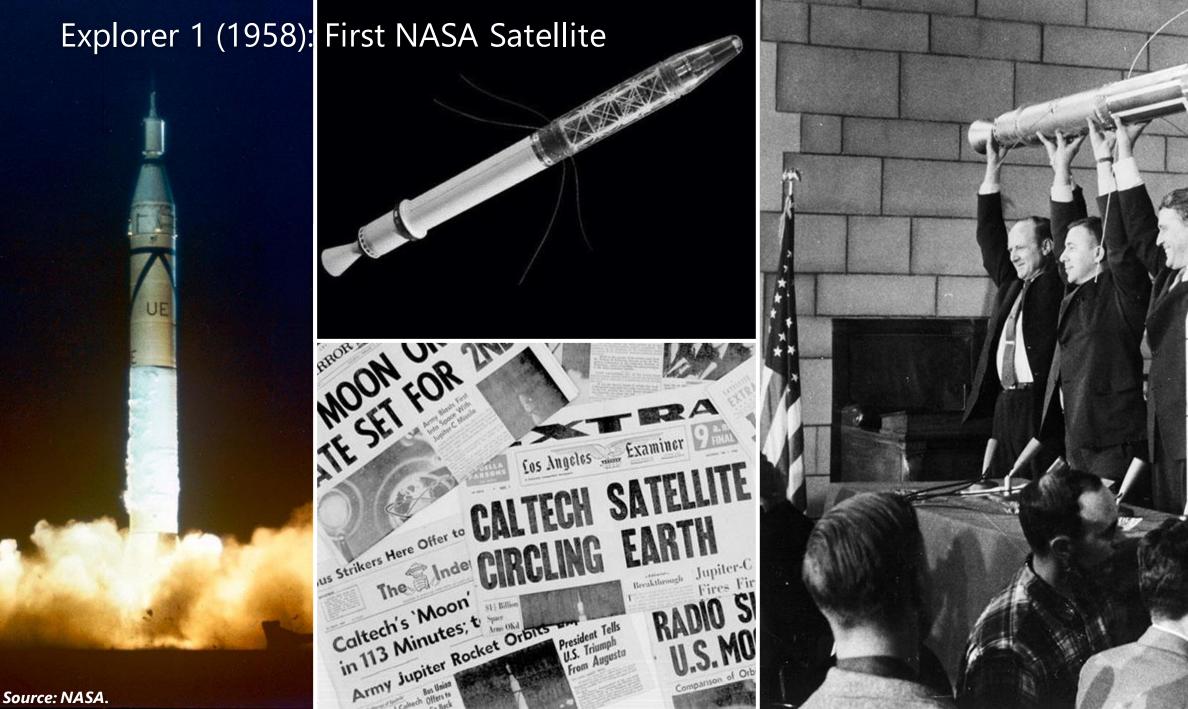
Source: Company management.

¹ \$125.0 million of debt availability is contingent upon redemption level. At closing and in return for a \$30.0 million investment in the PIPE, an affiliate of Daniel Staton will receive a payment obligation equal to \$30.0 million to be paid quarterly over four years with the first payment occurring at quarter end after transaction close; the first year's payments are to be paid in cash and the remaining payments are to be paid, subject to compliance with the Company's debt facilities, in cash or stock at the discretion of the Company. At closing and in return for a \$10.0 million investment in the PIPE, affiliates of AE Industrial Partners will enter into vendor agreements with Terran totaling \$20.0 million.² For additional details on transaction valuation, please refer to Sources & Uses and Pro Forma Valuation in appendix. Transaction assumes \$50.0 million aggregate borrowings outstanding under the \$150.0 million term loan new money commitments upon closing of the transaction (of which, \$30.0 million was drawn on November 24, 2021). Assumes no redemptions from SPAC investors. Excludes impact of earnout shares, warrants, shares that may be issued to an affiliate of Daniel Staton, and shares reserved for incremental equity incentive plan.






Marc Bell Co-Founder, Chairman & Chief Executive Officer



Satellites Became Larger & More Expensive



Satellite Applications Enable Many Modern Conveniences

4 9°

18:00 19:00 20:00 21:00 22:00

Forecast

(秋 (秋 (秋

9

^{17:00}

Friday

Saturday

Sunday

Monday


Tuesday



3/18301







Space Launch Today is Lower Cost & More Accessible

alter and

NI


10

1 1 Martin

Stor He

Conceptual and an internal distance

The first of the local part of the local data and the first of the local data and the loc



The Threat Is Real and Is Understood

"I won't support the development any further of large, big, fat, juicy targets."

General Hyten, STRATCOM Commander, November 2017

"Space is already an arena of great power competition with China the most significant threat going forward."

Secretary of Defense Lloyd Austin, May 2021

"For the 61st consecutive year, Congress has reached a **bipartisan, bicameral agreement to pass the National Defense Authorization Act** (NDAA)... [which] supports a total of \$777.7 billion in fiscal year 2022 funding for national defense."

Senate Summary of FY22 NDAA, December 2021 "The United States will defend its national security interests from the growing scope and scale of space and counterspace threats. Intensifying strategic competition

presents a serious threat to US national security interests, including in space."

United States Space Priorities Framework, December 2021 "Yesterday's anti-satellite test by the Russian military makes it clear that **Moscow is willing to threaten the peaceful use of outer space,** further militarize this domain, and disregard any consequences for all nations."

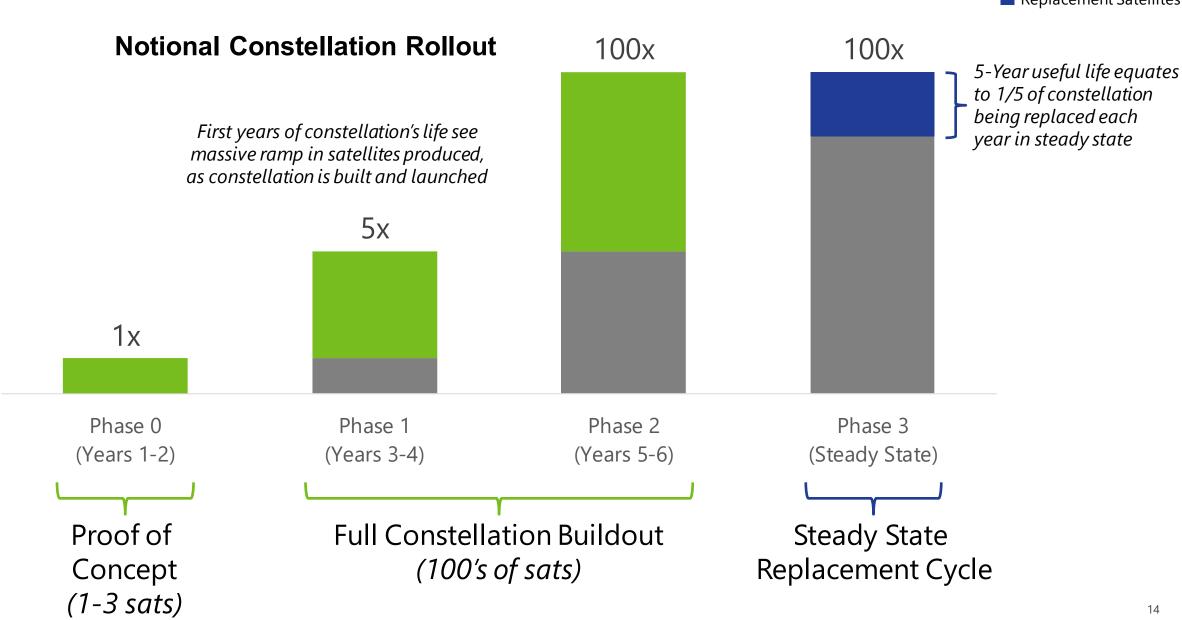
HASC Chairman Adam Smith (D-Wash.), November 2021

Source: Department of Defense, US House of Representatives, US Senate.

Space Development Agency Established to Acquire Small Satellite Constellations

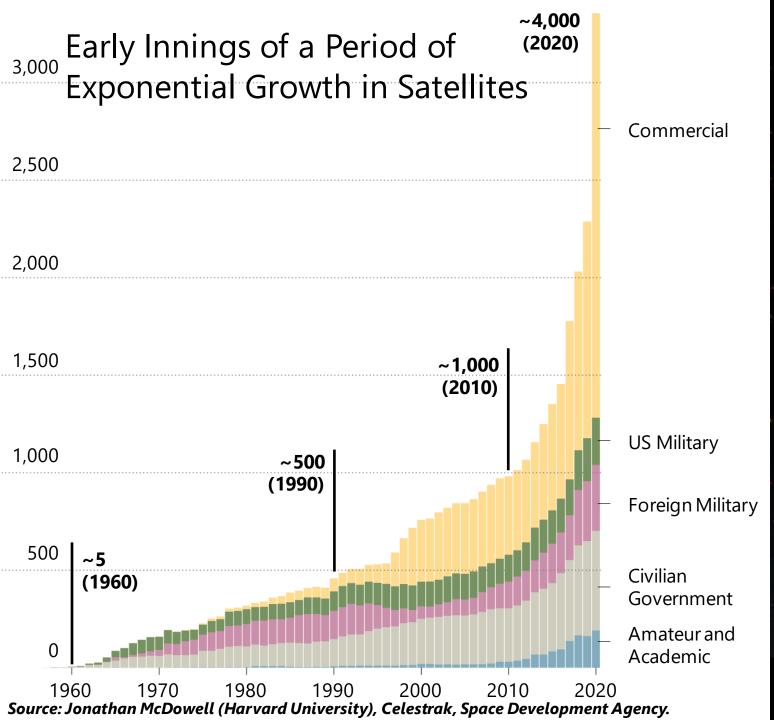
Source: Space Development Agency.

Satellite Constellations Represent a Recurring Opportunity



Source: Company management.

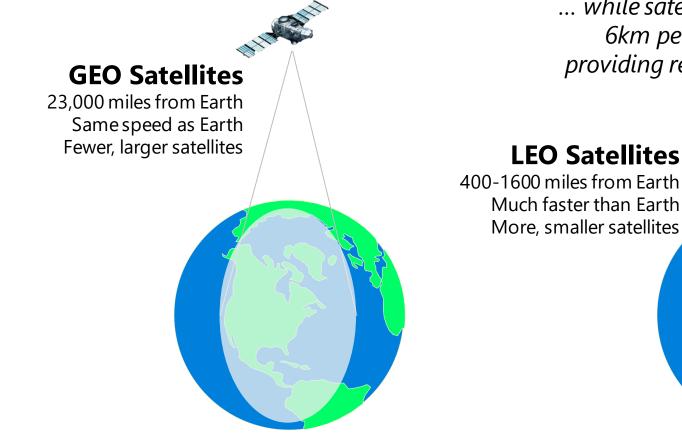
New Satellites
 Operating Satellites
 Replacement Satellites



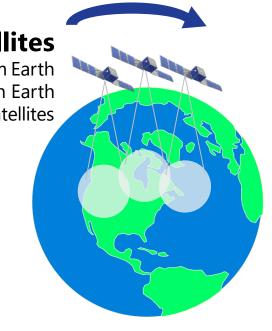
The market sits at a turning point, with analysts expecting that over 50,000 satellites will be launched over the next decade

Advantages of Low Earth Orbit (LEO)

Geostationary satellites "hover" over a single place on Earth...



... while satellites in LEO circle the Earth at over 6km per second and pass over many areas, providing real-time, tactically-relevant insights



We Invented CubeSats

0

CUBESAT

Source: California Polytechnic State University, NASA.

Terran Orbital Plans to Industrialize Small Satellite Manufacturing



Source: Company management.

Rendering of Proposed Terran Facility in Florida.

Strategic Relationship with Lockheed Martin

Lockheed Martin

- Strategic Cooperation Agreement with Lockheed Martin since 2017
- ✓ Increasing satellite bus sizes 150kg → 300kg → 500kg
- Collaboration on proposals and teaming and SAR data processing

Terran Orbital's Satellites Can See Through Obstructions

Tree Canopy

Lack of Sunlight

Smoke & Dust

Cloud Cover

Source: Various.

Satellite Earth Observation Use Cases





Terran Orbital Highlights

- 1. A leading low-cost SmallSat innovator with continuous IP development
- 2. Planning to develop one of the largest vertically integrated satellite manufacturing facilities in the world
- Planning to build one of the largest, most-advanced persistent Earth Observation constellations
- **4.** High-growth, high-margin business with a \$9B+ pipeline
- 5. Deep history and long-standing relationships with US government and federal agencies
- 6. Strategic cooperation agreement and investment from Lockheed Martin

Recent Award and Business Momentum



Terran Orbital to Significantly Expand Manufacturing Capability in Irvine, CA



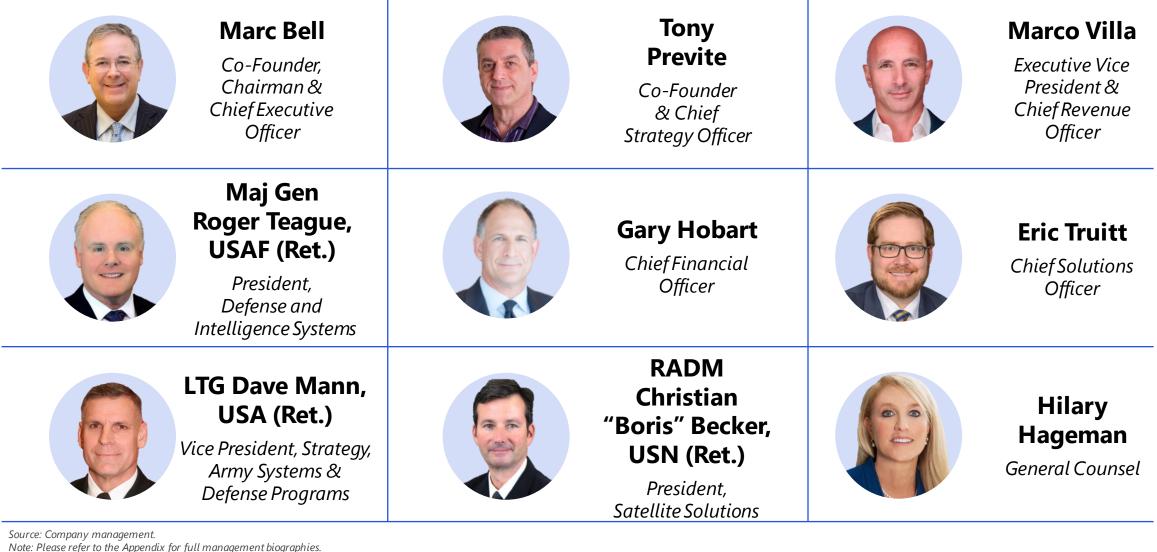
Terran Orbital's Global Headcount Increased from 200+ to Nearly 300 Since October 2021

Source: Company management.



World Class Management Team

Proven Track-Record of Designing, Executing and Operating in Space







Marco Villa Executive Vice President & Chief Revenue Officer

A Global Leader in Small Satellites



Building One of the Most Advanced Earth Observation Constellations

TERRAN ORBITAL

Source: Company management.



Terran Solves Key Industry Problems

Industry Problem

Meeting Enormous Growth in SmallSat Industry

Delivering Tactically Relevant, Persistent, Low-Latency, High-Resolution Intelligence Data

Meeting the Unique Needs of Government Customers

Terran Solution

One of the World's Largest Vertically Integrated Satellite Manufacturing Facilities

An Advanced Earth Observation Constellation to Provide Tactical Intelligence Data in Real-Time

Strategic Relationship with Lockheed Martin, the World's Largest Prime; All Solutions are Purpose-Built for Government Customers

Source: Company management.



Proposed State-of-the-Art Manufacturing Facility Expansions in California and Florida

	~ 53,000 sq. ft. current manufacturing capacity globally	~ 60,000 sq. ft. facility expansion in California	2x represents more than 2x in near term capacity expansion	~660,000 sq. ft. proposed facility on the Space Coast of Florida	10 satellite manufacturing lines	> 1,000 estimated annual SmallSat throughput	
Render	ring of Proposed Terran F	acility in Florida.					

Terran expects to take advantage of economies of scale with its proposed Florida facility, reducing the cost and time to manufacture its state-of-the-art satellites

Source: Company management.

Re

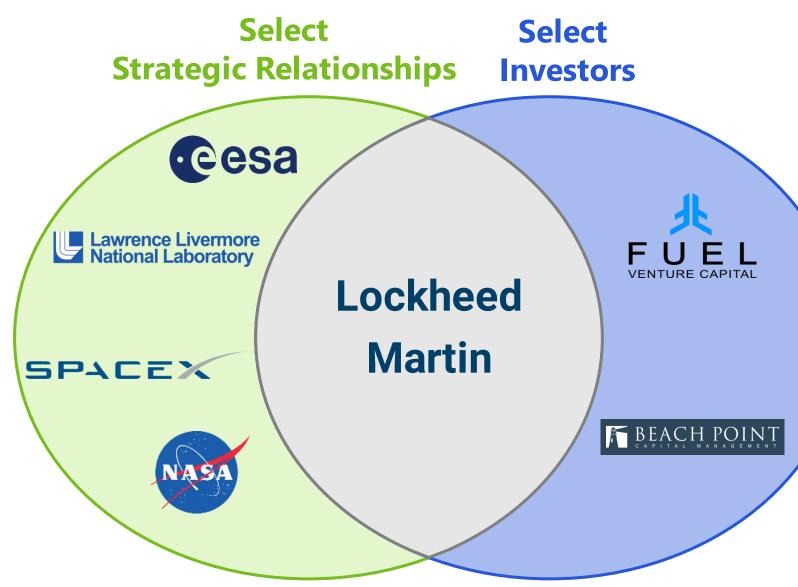
TAM >\$340B Over Next 5 Years



Source: Company management; Frost & Sullivan "Global Satellite Manufacturing Growth Opportunities;" Euroconsult "The Space Economy Report, 2019;" and Euroconsult "Earth Observation Data & Services Market, 13th Edition." Note: Total addressable market consists of satellite design & production (representing satellite manufacturing), mission operations (representing satellite operations), and Earth Observation (representing commercial Earth Observation market). ¹ TAM statistics are implied based on current market size and '21 – '26 CAGR, assuming identical annual growth for each year.



Strategic Relationships and Investors



Lockheed Martin

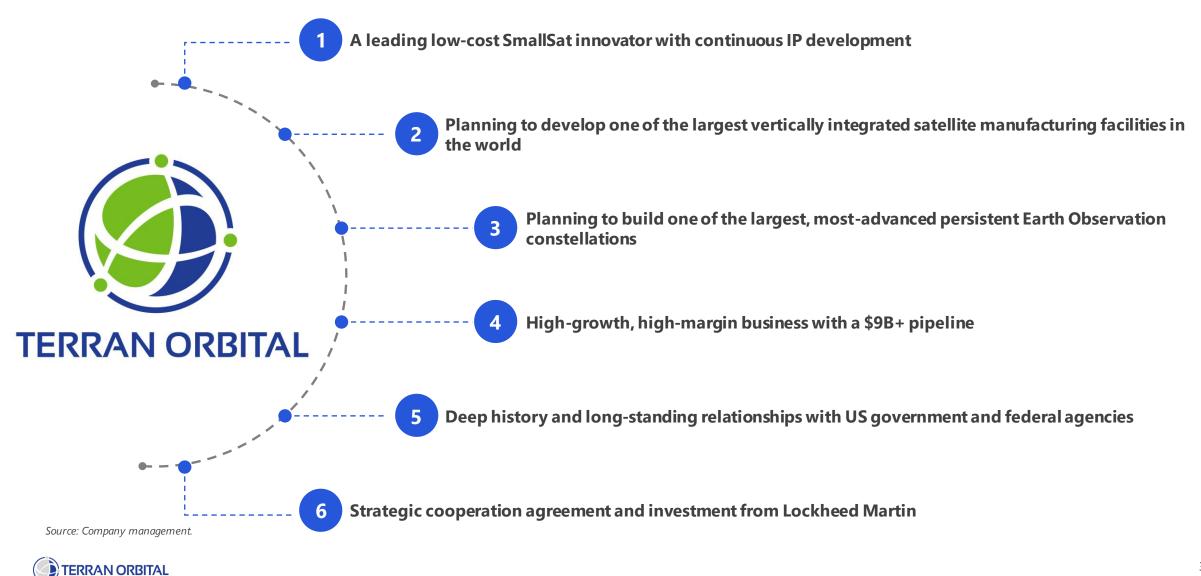
Strategic Cooperation Agreement ("SCA") and Investment

- Early investor and current shareholder in Terran
- Terran currently manufactures Lockheed Martin's 150 kg LM-50 bus; the new SCA will expand manufacturing relationship to include up to 500 kg buses
- Collaboration on proposals and teaming

Source: Company management.



Terran Highlights





Vertically Integrated Provider of Satellite Solutions



Terran Provides Full-Cycle, End-to-End Satellite Solutions



Architecture Definition



Design & Prototyping



Manufacturing, Integration & Test



Launch Services




Mission Operations & Ground Communications

Source: Company management.



Case Study: From Design to Operations



Los Angeles International Airport (May 22, 2021).

Proven Track Record of Execution and Innovation

>65 Space-Qualified Modules & Devices

Space-Proven Technology

>25 Ongoing R&D Technology Projects

Critical, Game-Changing IP

80 Missions Supported Over Past Decade

Unrivaled Flight Heritage

>200 Satellite Launch Services to the DoD & NASA

History of Mission Success

32 Strategically-Located Ground Stations¹

Secure Downlink Network

5 *Early Architecture Design Projects*

End-to-End Solutions

Source: Company management. ¹ Includes owned and partner ground stations.



Terran Delivers Uniquely Differentiated Capabilities

Manufacturing Operations

Company	Parent	>1,000 Annual Sat Manufacturing Capacity *	Fully Vertically Integrated	Satellite Development	Own Ground Stations
TERRAN ORBITAL Satellite Solutions	Independent	\checkmark	\checkmark	\checkmark	\checkmark
GENERAL ATOMICS	GENERAL ATOMICS	_	\checkmark	\checkmark	\checkmark
BLUE CANYON TECHNOLOGIES	Raytheon Technologies	_	_	\checkmark	_
MILLENNIUM SPACE SYSTEMS A Boeing Company	BOEING	_	_	\checkmark	_
YORK SPACE SYSTEMS	Independent	_	_	\checkmark	_

* Terran is planning to develop a ~660,000 square foot facility strategically located near launch sites, which will amplify vertical integration and accelerate production

Source: Company management.

Note: Fully Vertically Integrated category refers to providers with the ability to develop in -house subsystems and components.

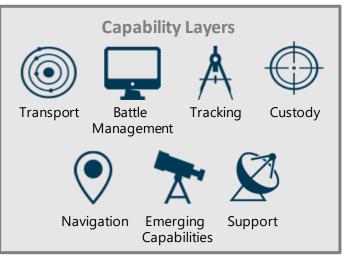


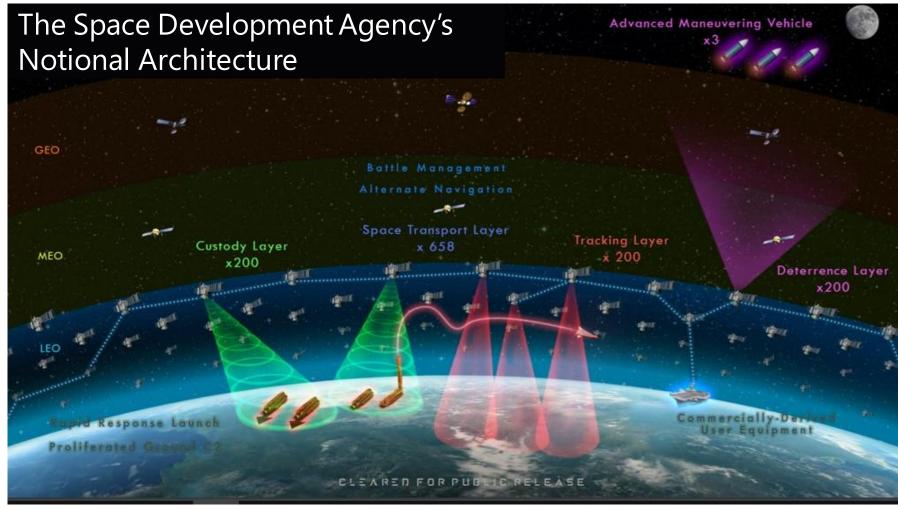
The US Space Development Agency Plans to Acquire Many Satellites



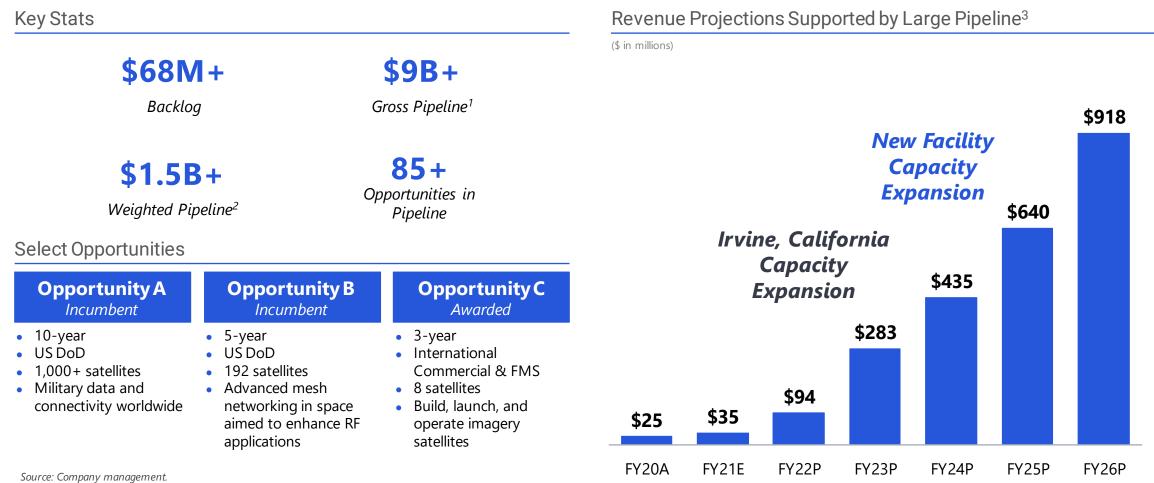
Space Development Agency

- Founded in 2019, the Space Development Agency will partner with commercial providers to procure and proliferate new space solutions quickly and efficiently
- The SDA has announced plans to launch "layers" of small satellites, with hundreds of small satellites per layer





Satellite Solutions Has a Large Pipeline and Significant Momentum



Note: Backlog represents performance obligations (funded and unfunded) as of September 30, 2021.

¹ Sum of lifetime revenue of all opportunities identified by Company management in the third quarter of 2021 and originally filed with the SEC on October 28, 2021.

² Gross pipeline probability-weighted based on management's expected probability of winning each opportunity.

³ Fiscal year 2021 revenue estimate and fiscal year 2022 through 2026 revenue projections as prepared by Company management in the third quarter of 2021 and originally filed with the SEC on October 28, 2021.





Industry-Leading Earth Observation Satellite Constellation



Maj Gen Roger Teague, USAF (Ret.)

President, Defense and Intelligence Systems

LTG Dave Mann, USA (Ret.) Vice President, Strategy, Army Systems & Defense Programs

Eric Truitt Chief Solutions Officer

Video: Terran Orbital's Earth Observation Solutions Business



A Variety of Sectors Require Timely Earth Observation Data



Wide Variety of Applications For Timely and Persistent Earth Observation Data

Challenges Faced in Search of Persistent Earth Observation Data

Traditional electro-optical satellites often **obscured** by weather, environment, or darkness



Without guaranteed access or sparse constellations, images often **take hours or days**

Electro-optical images are a **2-D end product**, providing very little additional fidelity to add context

3



The Only Solution That Meets Today's Critical Challenges

	Aerial ISR	Traditional Electro-Optical	Traditional SAR	TERRAN ORBITAL Earth Observation Solutions	Differentiated Technology <i>Terran will provide</i> <i>persistent, timely data</i>
Tactical Relevance / Speed	\checkmark	×	×	\checkmark	 from across the globe Sees at night and through clouds
See Through Obstructions	\rightarrow	×	\checkmark	\checkmark	 Ultra-fast revisit rates
Global Persistence	×	->	×	\checkmark	 Rich, persistent data for multiple applications
Value / ROI	×	×	×	\checkmark	 Continuous development o advanced payloads
		nt Solutions Fail to Today's Challenges			• 24/7, 365 Coverage
ource: Company management.		🗶 = Does Not Meet Need	_	ises Need 🗸 = Meets Need	



Terran's Capabilities and Relationships Dramatically Increase the Addressable Market



Source: Company management; Euroconsult "Earth Observation Data & Services Market, 13th Edition."
 ¹ Estimate based on interviews with industry participants conducted by Tailwind management.

Terran Earth Observation Solutions Delivers a Superior Constellation

	EO	1.0 Electro-Opt	ical	EO 2.0 Sy	nthetic Apertu	re Radar	EO 3.0 NextGen Earth Observation
	planet.	SATELLOGIC	BLACKSKY	Capella Space	ORBITAL EFFECTS	<u>UMBRA</u>	Earth Observation Solutions
Constellation Size and Mass ¹	200 @ 5kg²	300 @ 39kg	30 @ 50kg	36 @ 150kg	18 @ 85kg	12 @ 50kg	96 @ 350kg
Ownership / National Affiliation		*					
Ability to Target USG		\bigcirc					
Constellation Configuration	1 Plane	N/A	N/A	12 Planes	1 Plane	1 Plane	24 Planes
Average Revisit Rate	2-3 hours	20-30 minutes	2 hours	40-60 minutes	3-6 hours	60 minutes	3-7 minutes

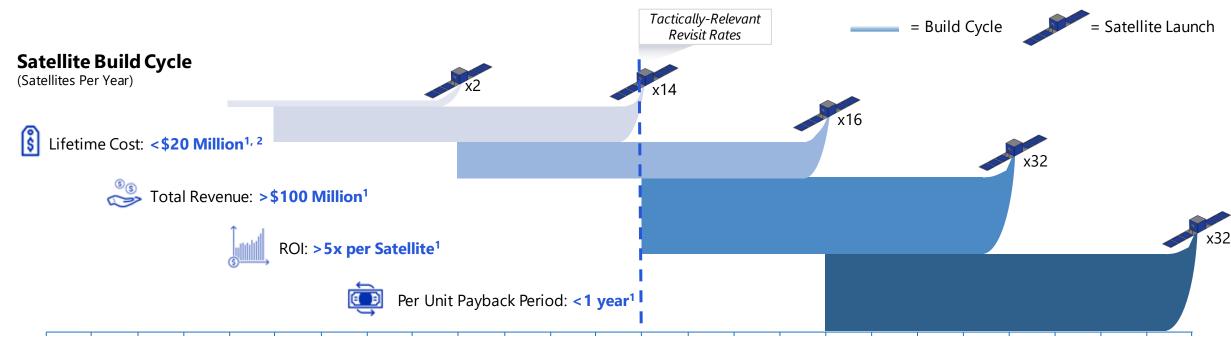
Source: Company investor presentations, company websites, National Oceanic and Atmospheric Administration, and KBR "Technical Analysis of Commercial Synthetic Aperture Radar (SAR) Constellations, 2021."

¹ Constellation size and mass represent the planned fully deployed constellation for each company.

² Represents Planet's current constellation. Mass represents the mass of Planet's nanosatellite (Dove).



Terran will be One of the Most Advanced Earth Observation Constellations



Target Cumulative Satellites In Orbit ³	2	16	32	64	96
Regional Revisit Rate (Minutes) ⁴	668	23	19	7	3
\geq	2022	2023	2024	2025	2026

Source: Company management.

¹ Assumes a useful-life of 5 years.

² Lifetime Cost includes build, launch and direct operating cost per unit.

³ Cumulative Satellites in Orbit is a target and subject to change.

⁴ Offers 90% mean average revisit rates as low as those listed.



Terran's Earth Observation Constellation Will Employ Game-Changing Technology



Proprietary Antenna Technology

- Highly-efficient proprietary antenna = More Images Every Orbit
- More power throughput = Better images

Proven Spacecraft Technology

- Largest-in-class¹ precision pointing, fast steering, ultra wideband SAR = **Best Hardware**
- Superior power capacity = *More Time Spent Taking Images*
- High-speed data download = *More Images Downlinked Every Orbit*




Multi-Mission Capable

- Capacity for additional payloads = *Sticky Revenue*
- Real-time on-board processing and tactical communications links = *Classified Capable*

Constellation Effect

- Large satellite constellation = **Persistent Coverage**
- Unique radar products and near-real time change detection = Tracking of Moving Objects



Source: Company management.

¹ Class refers to that of small satellites.

² As compared against Capella SAR constellation performance metrics per Capella Space, FCC and the European Space Agency (eoPortal) publicly available filings and data.



Terran's Earth Observation Solutions Have Significant Demand Driving Pipeline



Source: Company management.

¹ Select opportunity sizes represent illustrative contract values associated with Earth Observation contracts based on management estimates.

² Projected revenue chart as prepared by Company management in the third guarter of 2021 and originally filed with the SEC on O ctober 28, 2021.

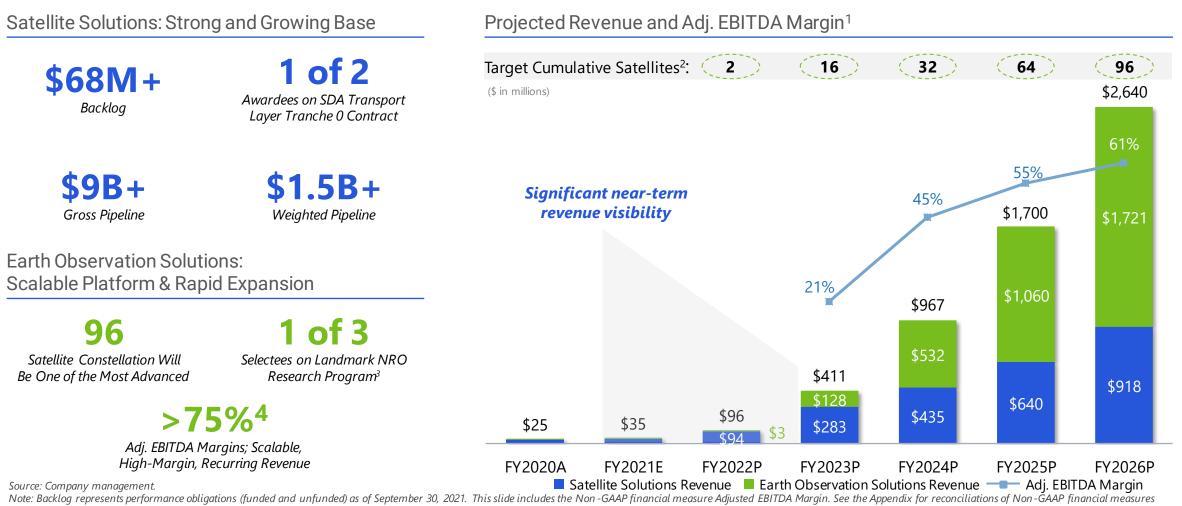




Financial Overview



Significant Growth Powered by Strong Pipeline and Early Incumbent Status



for historical periods to the most comparable US GAAP financial measures.

¹ Fiscal year 2021 estimates and fiscal year 2022 through 2026 revenue projections as prepared by Company management in the third quarter of 2021 and originally filed with the SEC on October 28, 2021.

² Cumulative Satellites is a target and subject to change.

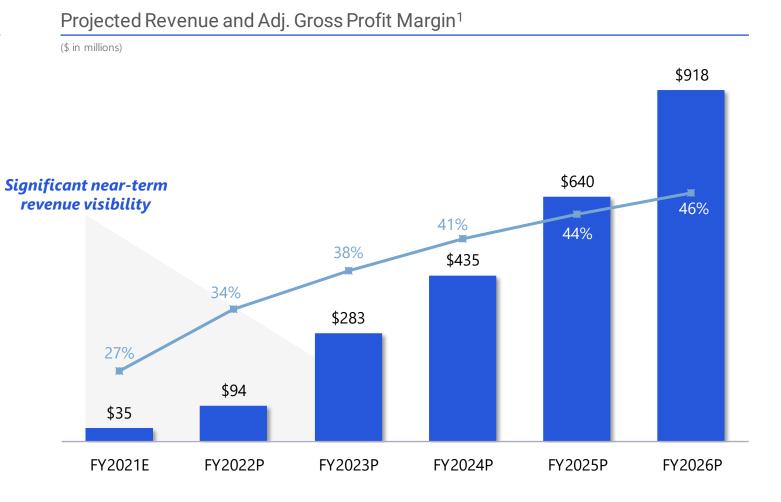
TERRAN ORBITAL

 ³ Subsequent to selection, NRO put out a new request for proposal, on which the Company intends to bid.
 ⁴ References Earth Observation Solutions 2026P Adjusted EBITDA Margins projected as prepared by Company management in the third quarter of 2021 and originally filed with the SEC on October 28, 2021.

Satellite Solutions Has a Large Pipeline and Significant Momentum

Satellite Solutions: Strong and Growing Base

- Customer programs grow in scale from 1-3 satellites to constellations of 100+
- Adjusted gross profit margin expansion reflects economies of scale from mass production



Source: Company management.

Note: This slide includes the Non-GAAP financial measure Adjusted Gross Profit Margin. See the Appendix for reconciliations of Non-GAAP financial measures for historical periods to the most comparable US GAAP financial measures. ¹ Fiscal year 2021 estimates and fiscal year 2022 through 2026 projections as prepared by Company management in the third quarter of 2021 and originally filed with the SEC on October 28, 2021.



Terran's EO Solutions Business Expects to Provide a High-Margin Data-as-a-Service Offering

Earth Observation Solutions: Scalable Platform & Rapid Expansion

- Terran Orbital is planning to deploy and operate a NextGen Earth Observation satellite constellation
- Plans to realize data-as-a-service margins with higher up-front CapEx than its Satellite Solutions business
- Can match CapEx to demand and has favorable unit economics including build cycle time





Source: Company management.

Note: This slide includes the Non-GAAP financial measure Adjusted Gross Profit Margin. See the Appendix for reconciliations of Non-GAAP financial measures for historical periods to the most comparable US GAAP financial measures.

¹ Fiscal year 2022 through 2026 projections as prepared by Company management in the third quarter of 2021 and originally filed with the SEC on October 28, 2021.

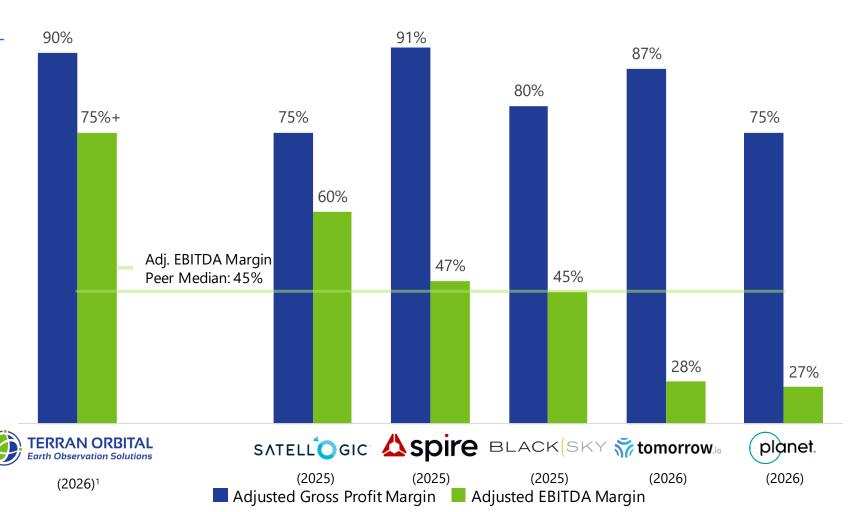
² Cumulative Satellites is a target and subject to change.



Terran's Adjusted EBITDA Margins as Compared to Constellation Peers

Earth Observation Solutions Economics

- Constellation businesses generally generate high adjusted gross profit margins (75-90%)
- Terran Orbital's Earth Observation Solutions business has superior Adjusted EBITDA margin versus peers given substantially lower burden from ongoing SG&A and R&D
- This difference is primarily driven by Terran's plan of selling SAR data to the existing gov't channel
- Other constellations focused more on new commercial applications require more investment in marketing and downstream analytics



Source: Public filings and presentations as of February 14, 2022.

¹ Projection as prepared by Company management in the third quarter of 2021 and originally filed with the SEC on October 28, 2021.

Note: This slide includes the Non-GAAP financial measure Adjusted Gross Profit Margin and Adjusted EBITDA Margin. See the appendix for reconciliations of Non-GAAP financial measures for historical periods to the most comparable US GAAP financial measures.



Terran CapEx Can Be Flexibly Deployed Based on Demand, Innovation and Capital Resources

Management Discussion and Analysis

- Projected CapEx primarily driven by buildout of EO satellite constellation
- EO satellite constellation expected to generate 90% adjusted gross profit margins and is expected to generate significant ROI per satellite
- Ability to adjust satellite build plan and cash investment to match with demand, innovation and other capital resource needs
- Investment in new facilities will continue to drive operating leverage and support projected growth

(\$ in millions)	2020A	2021E	2022P	2023P	2024P	2025P	2026P
Target NextGen Earth Observation Sat	s in Orbit		2	16	32	64	96
Adjusted EBITDA	(\$5)	(\$22)	(\$36)	\$85	\$434	\$933	\$1,605
% Margin	NM	NM	NM	21%	45%	55%	61%
(–) CapEx	(7)	(20)	(96)	(139)	(233)	(263)	(106)
% Revenue				34%	24%	15%	4%
(–) Change in NWC	(6)	1	(2)	(9)	(14)	(21)	(29)
(–) Cash Taxes ¹	-	-	-	(3)	(81)	(226)	(393)
Unlevered Adjusted Free Cash Flow ²	(\$19)	(\$41)	(\$134)	(\$67)	\$106	\$423	\$1,076
1 Early investm NextGen EO s constellation	atellite		is ex sig	ar-termin pected to nificant u isted free	o genera Inlevere	ate d	

Source: Company management.

Note: This slide includes the Non-GAAP financial measures Adjusted EBITDA, Adjusted EBITDA Margin and Unlevered Adjusted Free Cash Flow. See the appendix for reconciliations of Non-GAAP financial measures for historical periods to the most comparable US GAAP financial measures. Fiscal year 2021 estimates and fiscal year 2022 through 2026 projections as prepared by Company management in the third quarter of 2021 and originally filed with the SEC on October 28, 2021.

¹ Cash taxes calculation assumes a 27% tax rate, assumes utilization of certain NOLs and does not incorporate the tax impact of interest expense for outstanding debt.

² Excludes the impact of \$30 million payment obligation to an affiliate of Daniel Staton, to be paid quarterly over four years with the first year's payments in cash and the remaining payments, subject to compliance with the Company's debt facilities, in cash or stock at the discretion of the Company.



Financial Summary

(\$ in millions)	2020A	2021E	2022P	2023P	2024P	2025P	2026P
Target NextGen Earth Observation Sa	ats in Orbit	:	2	16	32	64	96
Satellite Solutions	\$25	\$35	\$94	\$283	\$435	\$640	\$918
Earth Observation Solutions	0	0	3	128	532	1,060	1,721
Revenue	\$25	\$35	\$96	\$411	\$967	\$1,700	\$2,640
% Growth	14%	42%	172%	327%	135%	76%	55%
Satellite Solutions	\$10	\$10	\$32	\$107	\$179	\$280	\$423
Earth Observation Solutions	0	(0)	(0)	110	481	959	1,557
Adjusted Gross Profit	\$10	\$9	\$32	\$217	\$660	\$1,239	\$1,980
% Margin	40%	26%	33%	53%	68%	73%	75%
(-) Operating Expenses	(15)	(31)	(68)	(132)	(225)	(306)	(375)
Adjusted EBITDA	(\$5)	(\$22)	(\$36)	\$85	\$434	\$933	\$1,605
% Margin	NM	NM	NM	21%	45%	55%	61%
(–) CapEx	(7)	(20)	(96)	(139)	(233)	(263)	(106)
(–) Change in NWC	(6)	1	(2)	(9)	(14)	(21)	(29)
(-) Cash Taxes ¹	-	-	-	(3)	(81)	(226)	(393)
Unlevered Adjusted Free Cash Flow ²	(\$19)	(\$41)	(\$134)	(\$67)	\$106	\$423	\$1,076

Management Discussion and Analysis

- Both segments well-positioned for robust growth and operate synergistically together
- Projections informed by real backlog and pipeline
- Adjusted Gross Profit Margin and Adjusted EBITDA Margin expansion supported by up-front investments in capacity and Terran-owned constellation

Source: Company management.

Note: This slide includes the Non-GAAP financial measures Adjusted Gross Profit, Adjusted Gross Profit Margin, Adjusted EBITDA, Adjusted EBITDA Margin and Unlevered Adjusted Free Cash Flow. See the appendix for reconciliations of Non-GAAP financial measures for historical periods to the most comparable US GAAP financial measures. Fiscal year 2021 estimates and fiscal year 2022 through 2026 projections as prepared by Company management in the third quarter of 2021 and originally filed with the SEC on October 28, 2021.

¹ Cash taxes calculation assumes a 27% tax rate, assumes utilization of certain NOLs and does not incorporate the tax impact of interest expense for outstanding debt.

² Excludes the impact of \$30 million payment obligation to an affiliate of Daniel Staton, to be paid quarterly over four years with the first year's payments in cash and the remaining payments, subject to compliance with the Company's debt facilities, in cash or stock at the discretion of the Company.





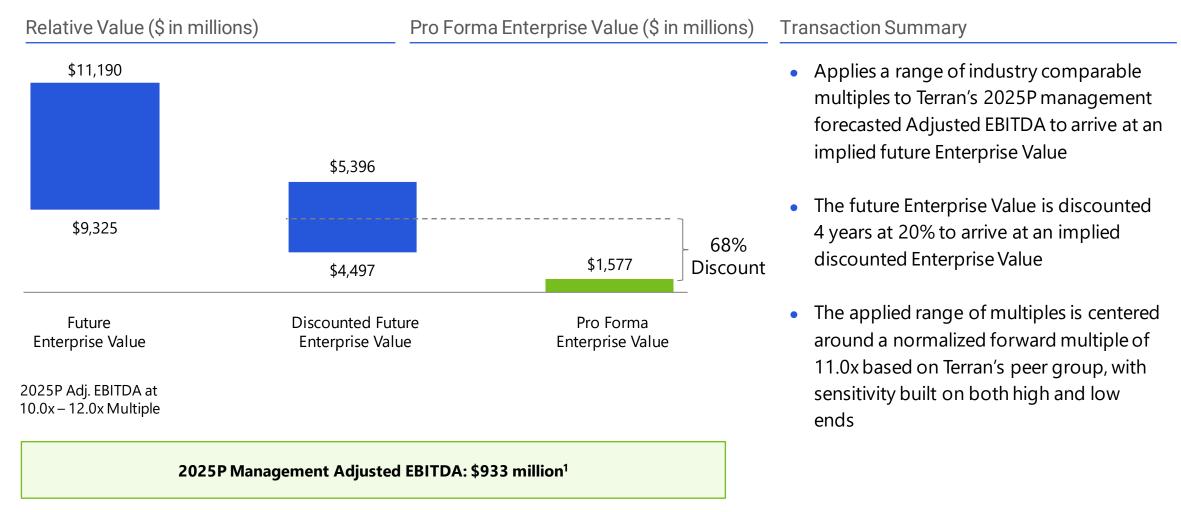




Thank You



Transaction Priced at a Discount to Peer Multiples Assuming Zero Redemption Scenario



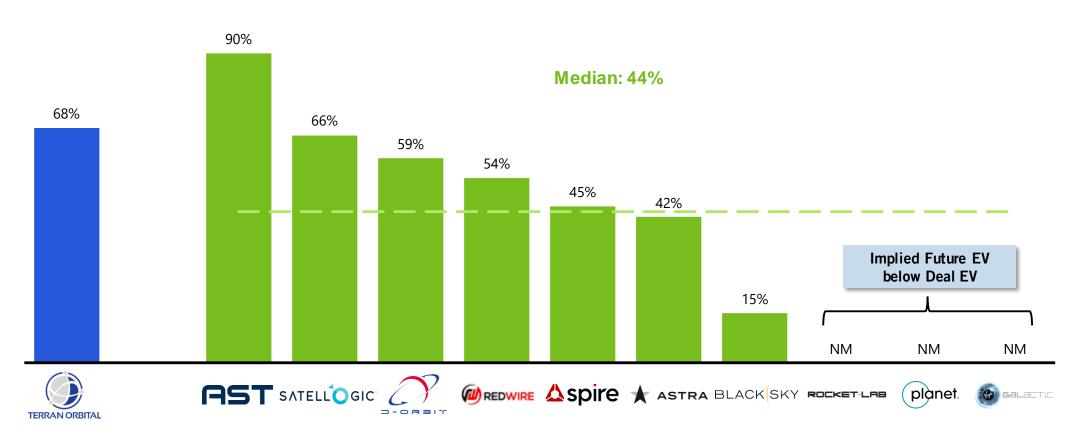
Source: Company management.

Note: This slide includes the Non-GAAP financial measure Adjusted EBITDA. See the appendix for reconciliations of Non-GAAP financial measures for historical periods to the most comparable US GAAP financial measures. ¹ 2025 Projected Management Adjusted EBITDA as prepared by Company management in the third quarter of 2021 and originally filed with the SEC on October 28, 2021.



Transaction Priced at a Discount to Peer Multiples (Continued)

Deal Value Discount to Future Enterprise Value vs. Selected SPACE SPACs Assuming Terran's Valuation Methodology



Source: Company management, Company presentations, public filings as of February 14, 2022.

Note: Terran Valuation Method for DTRV assumes '25P Adjusted EBITDA multiple of 11x discounted back 4.0 years at a discount rate of 20%. Terran Orbital 2025 projected Adjusted EBITDA as prepared by Company management in the third quarter of 2021 and originally filed with the SEC on October 28, 2021.



Sources & Uses and Pro-Forma Valuation

Sources & Uses (\$ in millions)

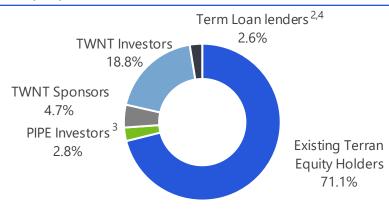
Sources	Amount	%
Existing Terran Equityholders	\$1,300	73%
TWNT Cash Held in Trust ¹	345	19%
Term Loan Facility – New Money Drawdown ²	50	3%
PIPE Equity ³	51	3%
Term Loan Facility – Senior Note Rollover ⁴	25	1%
Total Sources	\$1,771	100%

Uses	Amount	%
Existing Terran Equityholders	\$1,300	73%
Cash to Balance Sheet	324	18%
Repayment of Remaining Senior Notes	70	4%
Estimated Fees & Expenses ²	52	3%
Term Loan Facility – Senior Note Rollover ⁴	25	1%
Total Uses	\$1,771	100%

Pro Forma Valuation (\$ in millions)

	Amount
PF Shares Outstanding (in millions) ⁵	183.1
Share Price	\$10.00
PF Equity Value	\$1,831
(+) PF Net Debt / (Cash) ⁶	(254)
PF Enterprise Value	\$1,577

PF Ownership Split⁷



Source: Company management, TWNT management, public filings, pro forma as if all transactions closed on December 31, 2021.

Note: Assumes no redemptions from TWNT investors. Excludes impact of warrants, shares reserved for incremental equity incentive plan and earnout shares.

¹ Excludes interest earned in the trust. TWNT cash held in trust amount subject to change depending on the actual interest earned.

² Term loan facility (5-year term, 9.25% rate, call protection) includes an option to draw up to \$150.0 million in new money (the "New Term Loan Facility"); \$30.0 million of the facility was drawn pre-combination (inclusive of \$5.0 million of non-cash / capitalized OID) on November 24, 2021 with an additional up to \$120.0 million drawable upon closing of the transaction, \$100.0 million of which (the "Conditional Loans") is subject to a shareholder redemption schedule with \$25.0 million available at 25% redemptions and remaining \$75.0 million drawn ratably between 25% and 85% redemptions. A drawdown in the case of shareholder redemptions outside this range requires the consent of Francisco Partners. The facility provides the lender with an equity grant package equ al to 1.0 million shares plus 1.5% of TWNT's outstanding shares on a fully-diluted basis. In addition, the facility provides the lender with a warrant package exercisable at \$10 / share equal to 5.0% of TWNT's outstanding shares on a fully-diluted bases, which are redeemable for \$25.0 million at the holder's option after three years.

³ At closing and in return for a \$30.0 million investment in the PIPE, an affiliate of Daniel Staton will receive a payment obligation equal to \$30.0 million to be paid quarterly over four years with the first payment occurring at quarter end after transaction close; the first year's payments are to be paid in cash and the remaining payments are to be paid, subject to compliance with the Company's debt facilities, in cash or stock at the discretion of the Company. At closing and in return for a \$10.0 million investment in the PIPE, affiliates of AE Industrial Partners will enter into vendor agreements with Terran totaling \$20.0 million.

⁴ LMT & BPC have each agreed to roll over certain of their respective senior secured note holdings on substantially the same terms and conditions as the loans under the New Term Loan Facility other than with respect to call protection, with BPC opting to roll \$25.0 million at close and LMT rolling up to \$25.0 million of their holdings ratably with the Conditional Loans. LMT and BPC will share in an equity grant equal to 0.5% of TWNT's outstanding shares on a fully-diluted basis plus a warrant package (exercisable at \$10 / share) equal to ~1.7% of TWNT's outstanding shares on a fully-diluted basis.

⁵ Includes 130.0 million Terran rollover shares, 34.5 million TWNT investor shares, ~5.1 million PIPE shares (inclusive of ~120,000 shares on account of ~\$1.2 million of senior secured notes that will be retired at closing and rolled over into the PIPE), ~8.6 million TWNT promote shares, ~4.7 million New Term Loan lender shares (comprised of 1.0 million, 1.5% and 0.5% lender equity grants) and ~0.2 million top up inducement warrants related to Senior Secured Notes due 2026.

⁶ Inclusive of projected \$5.0 million of cash on Company balance sheet (estimated as of December 31, 2021), net of funding 2021P Unlevered Adjusted Free Cash Flow, estimated transaction fees and expenses, and the retirement of existing debt. ⁷ Excludes 11.5 million public warrants, 7.8 million private placement warrants, Terran earnout shares of ~5.4 million, ~16.5 million shares reserved under a new equity incentive plan, shares that may be issued to an affiliate of Daniel Staton and ~13.1 million term loan facility warrants.

World Class Management Team

Proven Track-Record of Designing, Executing and Operating in Space



Marc Bell

Co-Founder and Chief Executive Officer

- Founder of Globix Corporation: The Global Internet Exchange, an Internet Infrastructure company that has laid over 28,000 miles of fiber and developed over 1 million square feet of Data Center Space
- Took public a \$250 million Special Purpose Acquisition Company ("SPAC"), which acquired startup Armour Residential REIT (NYSE: ARR)
- Co-founder of Javelin Mortgage Investment Corp., acquired by Armour in 2016



Tony Previte Co-Founder and Chief Strategy Officer

- Previously served as Terran Orbital's President & Chief Executive Officer from 2014 to 2021
- Served as CEO of Starsmith, an investment holding company focused on acquiring controlling interests in scientific and technological-based companies from 2003 to 2008
- Served as the CTO and COO at Globix Corporation from 1998 to 2003
- Served as a Vice President of EMCOR from 1986 to 1998



Marco Villa Executive Vice President & Chief Revenue Officer

- Previously served as Director of Mission Operations at SpaceX, where he developed and managed the Dragon Spacecraft Operations and helped secure \$2.5B in contracts including the Commercial Crew Contract
- Founder / Partner of mv2space, a business development, strategy formulation and support services consultancy
- Aerospace and high technology advisor for Floyd Associates, a leading consulting services firm with expertise in corporate finance, business strategy and mergers and acquisitions



Gary Hobart

Chief Financial Officer and Executive Vice President

- 30+ years of experience in investment management, banking, corporate finance and law, as both a principal investor as well as in an operational capacity over finance and accounting activities
- Previously served as Managing Director of Beach Point Capital Management, where he focused on private debt and special situation investing
- Prior to Beach Point, was an Investment Officer in the leveraged finance group of Trust Company of the West and a Vice President at Wasserstein Perella



World Class Management Team (Continued)

Proven Track-Record of Designing, Executing and Operating in Space



Rear Adm Christian "Boris" Becker, USN (Ret.)

President, Satellite Solutions

- Completed more than 33 years of distinguished service in the United States Navy
- Most recently commanded the US Navy's Naval Information Warfare Systems Command ("NAVWAR")
- Served in leadership roles within Naval Air Systems Command ("NAVAIR"), Space & Naval Warfare Systems Command ("SPAWAR"), and the National Reconnaissance Office ("NRO")

Source: Company management.

FERRAN ORBITAL



Maj Gen Roger Teague, USAF (Ret.)

President, Defense and Intelligence Systems

- Previously served as Vice President, Space Intelligence and Missile Defense for Boeing
- In 2017, completed 31 years of distinguished service in the United States Air Force, retiring in the rank of Major General
- Led several crucial US space programs, including service as Director, Space Programs, Assistant Secretary for Acquisition during last duty assignment
- Currently serves as National Director for the Air Force Association and as a Trustee for United Through Reading



Lt Gen Dave Mann, USA (Ret.)

Vice President, Strategy, Army Systems & Defense Programs

- Previously served as independent consultant for various defense companies and government organizations
- In 2017, completed more than 35 years of service in the United States Army, retiring in the rank of Lieutenant General
- In his last assignment, served as the Commanding General for the US Army's Space and Missile Defense Command/Army Forces Strategic Command



Eric Truitt Chief Solutions Officer

- Served as Chief of Space and Intelligence Programs for the Georgia Tech Research Institute, where he was responsible for developing strategic technological innovations for research sponsors
- 20 years of service supporting the DoD and IC as a Signals Intelligence ("SIGINT") and Geospatial Intelligence ("GEOINT") expert
- Served in the United States Navy from 2001-2005 where he was a recognized subject matter expert in satellite communications



Hilary Hageman General Counsel

- Previously served as senior vice president, general counsel and corporate secretary for Cubic Corporation
- Prior to Cubic, she was the senior vice president and deputy general counsel for SAIC; she has also held senior legal counsel roles at CACI, the US Intelligence Community and Department of Defense
- She holds a Juris Doctorate degree from Emory University School of Law, Master of Laws from Georgetown University and Bachelor of Arts in History from Vassar College

Upcoming Launch Schedule by Provider (2022)

Launch Date	Launch Vehicle	Customer	Mission Type
3/19/22	Rocket Lab Electron	US Government	Lunar Navigation
4/30/22	NASA SLS	Commercial	Lunar FlyBy
6/30/22	SpaceX Falcon9	Commercial	Earth Observation High Resolution
6/30/22	SpaceX Falcon9	Commercial	Internet of Things
6/30/22	SpaceX Falcon9	US Government	ProxOps Tech Demonstration
6/30/22	SpaceX Falcon9	US Government	ProxOps Tech Demonstration
6/30/22	SpaceX Falcon9	US Government	Technology Demonstration
6/30/22	SpaceX Falcon9	Commercial	GPS Radio Occultation
6/30/22	SpaceX Falcon9	Commercial	GPS Radio Occultation
9/30/22	Virgin Orbit LauncherOne	US Government	Weather Tech Demonstration
10/31/22	SpaceX Falcon9	Commercial	SAR
12/31/22	To Be Determined	International Government	ProxOps Tech Demonstration
12/31/22	To Be Determined	US Government	Communication



Glossary

Acronyms	Definition	Acronyms	Definition
Al	Artifical Intilligence	РоР	Period of Performance
DoD	Department of Defense	pWin	Probability of Win
EO	Earth Observation	RF	Radio Frequency
EO	Electro-Optical	SAR	Synthetic Aperture Radar
GEOINT	Geospatial Intelligence	SDA	Space Development Agency
IC	Intelligence Community	SIGINT	Signals Intelligence
ISR	Intelligence, Surveillance, and Reconnaissance	SmallSats	Small Satellites
Microsat	Microsatellite	TAM	Total Addressable Market
ML	Machine Learning	USA	United States Army
Nanosat	Nanosatellite	USAF	United States Air Force
NASA	National Aeronautics and Space Administration	USG	United States Government
NAVWAR	Naval Information Warfare Systems Command	USN	United States Navy
NRO	National Reconnaissance Office		

Disclaimer

This Investor Presentation (this "Presentation") is being provided for informational purposes in connection with the analyst and investor days to be held on February 16 and 17, 2022 in connection with the proposed business combination (the "Business Combination") between Terran Orbital Corporation (the "Company") and Tailwind Two Acquisition Corp. ("Tailwind").

The information in this Presentation discusses trends and markets that the leadership team of the Company believes will impact the development and success of the Company based on its current understanding of the industry. Such information has not been independently verified by Tailwind. None of the Company, Tailwind, their respective affiliates or their respective employees, directors, officers, contractors, advisors, members, successors, representatives or agents makes any representation or warranty as to the accuracy, reasonableness or completeness of the information contained in this Presentation, and shall have no liability for any representations or warranties (expressed or implied) contained in, or for any omissions from or errors in, this Presentation or any other written or oral communications transmitted to the recipient in the course of its evaluation of the Company, Tailwind or the Business Combination. Only those representations and warranties as may be contained in definitive written agreements relating to the Business Combination shall have any legal effect. The information in this Presentation speaks only as of the date of this Presentation and is subject to change. The Company and Tailwind are under no obligation to update, amend or supplement this Presentation or any information contained herein.

This Presentation includes certain forward-looking statements, estimates, and projections provided by the Company that reflect management's views regarding the anticipated future financial and operating performance of the Company. Forward-looking statements are typically identified by such words as "project," "believe," "expect," "anticipate," "intend," "estimate," "may," "will," "should," and "could" and similar expressions. Such statements, estimates, and projections reflect numerous assumptions concerning anticipated results. Forw ard-looking statements in this Presentation may include, for example; statements about the Company's industry and market sizes; future opportunities; expectations and projections concerning future financial and operational performance and results of the Company and the Business Combination, including items such as the implied enterprise value, ownership structure, the amount of redemption requests made by Tailwind's shareholders, the ability of Tailwind to issue equity or equity-linked instruments in connection with the Business Combination or in the future, the likelihood and ability of the parties to successfully consummate the Business Combination, and those factors set forth in the sections entitled "Risk Factors" and "Cautionary Note Regarding Forward-Looking Statements; Market Ranking and Other Industry Data" in Tailwind's definitive proxy statement setuates the Company's control), there can be no assurances that any projected results are attainable or will be realized. The Company and there are numerous factors are made as to the Company's actual results may differ materially from those set forth in this Presentation. Accordingly, no representations are made as to the accuracy, reasonableness or completeness of such statements, estimates, or projections.

This Presentation includes certain non-GAAP financial measures. For more information with respect to such measures, please refer to Appendix slide covering Non-GAAP Financial Measures.

This Presentation contains financial forecasts with respect to the Company's projected financial results and operating data, including target Earth Observation satellites in orbit and related metrics, revenue, gross profit, SG&A, research and development, Adjusted EBITDA, Adjusted EBITDA Margin, Adjusted Gross Profit Margin, capital expenditures, net working capital, cash taxes, Unlevered Adjusted Free Cash Flow, total enterprise value, and backlog for the periods ending in December 31, 2021, 2022, 2023, 2024, 2025, and 2026, as prepared by Company management in the third quarter of 2021 and originally filed with the SEC on October 28, 2021. The forecasts do not take into account any circumstances or events occurring after they were prepared. Accordingly, they should not be looked upon as "guidance" of any sort. The Company will not refer back to these forecasts in its future periodic reports filed under the Securities Exchange Act of 1934. Neither the Company's independent auditors, nor Tailwind's independent registered public accounting firm, has audited, reviewed, compiled or performed any procedures with respect to the projections for the purpose of their inclusion in this Presentation, and accordingly, neither of them expressed an opinion or provided any other form of assurance with respect to a wide variety of significant business, economic and competitive risks and uncertainties that could cause actual results to differ materially from those contained in the prospective financial information, including those references under "forward-looking statements" above. Accordingly, there can be no assurance that the prospective results are indicative of the Company's future performation. Inclusion of the prospective financial information in this Presentation by any person that the results contained in such prospective financial information will be achieved.

This Presentation and any oral statements made in connection with this Presentation shall not constitute an offer, nor a solicitation of an offer, of the sale or purchase of any securities, nor shall any securities of the Company or Tailwind be offered or sold, in any jurisdiction in which such an offer, solicitation or sale would be unlawful. Neither the SEC nor any state securities commission has approved or disapproved of the transactions contemplated hereby or determined if this Presentation is truthful or complete. Any representation to the contrary is a criminal offense. Nothing in this Presentation constitutes investment, tax or legal advice or a recommendation regarding any securities. You should consult your own counsel and tax and financial advisors as to legal and related matters concerning the matters described herein, must make your own decisions and perform your own independent investment and analysis of the Business Combination, and, by accepting this Presentation, you confirm that you are not relying upon the information contained herein to make any decision.

Certain information contained herein has been derived from sources prepared by third parties. While such information is believed to be reliable for the purposes used herein, neither the Company nor Tailwind makes any representation or warranty with respect to the accuracy of such information. In this Presentation, Tailwind and the Company rely on and refer to certain information and statistics obtained from third-party sources including reports by market research firms. Neither Tailwind nor the Company has independently verified the accuracy or completeness of any such third-party information. You are cautioned not to give undue weight to such industry and market data. Any and all trademarks and trade names referred to in this presentation are the property of their respective owners.

In connection with the Business Combination, Tailwind has filed, and the SEC has declared effective on February 14, 2022, a registration statement on Form S-4 containing a definitive proxy statement/prospectus. Tailwind has mailed the definitive proxy statement/prospectus and other documents relating to the Business Combination to its shareholders as of a record date of February 4, 2022. This Presentation does not contain all the information that should be considered concerning the Business Combination and is not intended to form the basis of any investment decision or any other decision in respect of the Business Combination. Tailwind's shareholders and other interested persons are advised to read the definitive proxy statement/prospectus as it contains important information about the Company, Tailwind and the Business Combination. Shareholders are also able to obtain copies of the definitive proxy statement/prospectus and other documents filed with the SEC, without charge, at the SEC's website sec.gov. Tailwind and its directors and executive officers may be deemed participants in the solicitation of proxies from Tailwind's shareholders with respect to the Business Combination. The Company and its directors and executive officers may also be deemed to be participants in the solicitation of proxies from Tailwind's shareholders and executive officers of Tailwind and the Company and a description of their interests in the Business Combination. A list of the names of those directors and executive officers of Tailwind and the Company and a description of their interests in the Business Combination is contained in the definitive proxy statement/prospectus filed with the SEC.



Risk Factors

The risks presented below are certain of the general risks related to the Company's business, industry and ownership structure and are not exhaustive. The list below is qualified in its entirety by disclosures contained in the definitive proxy statement / prospectus filed by Tailwind with the SEC and in subsequent filings. These risks speak only as of the date of this presentation and neither Tailwind nor the Company makes any commitment to update such disclosure.

- Upon consummation of the Business Combination, the combined company will have a substantial amount of indebtedness and payment obligations that could affect operations and financial condition and prevent it from fulfilling its obligations under its indebtedness.
- The Company may not be able to convert its orders in backlog or the sales opportunities represented in its pipeline into revenue.
- The Company is an early-stage company with a history of losses and may not achieve or maintain profitability.
- The Company's historical financial results and its unaudited pro forma condensed combined financial information may not be indicative of what its actual financial position or results of operations would have been.
- The Company has a limited operating history and operates in a rapidly evolving industry, which makes it difficult to evaluate its business and future prospects and increases the risk of your investment.
- The Company will incur significant expenses and capital expenditures in the future to execute its business plan and expand satellite solutions and develop its mission and data solutions within its Earth Observation Solutions, in particular the development of its NextGen Earth Observation constellation, and it may be not be able to adequately control its expenses.
- The Company relies indirectly on contracts with U.S. government entities for a substantial portion of its revenues, and its business is concentrated in a small number of primary contracts. The loss or reduction in scope of any one of its primary contracts would materially reduce its revenue.
- Government customers subject the Company to risks including early termination, audits, investigations, sanctions and penalties.
- Lockheed Martin Corporation ("Lockheed Martin") accounts for a substantial portion of the Company's revenue. If Lockheed Martin changes its business strategy or reduces its demand for the Company's products and services, the Company's business, prospects, operating results and financial condition could be adversely effected.
- Following the completion of the Business Combination, including the PIPE Financing and the Debt Financings, the Company may still require substantial additional funding to finance its operations, but adequate additional financing may not be available when it needs it, on acceptable terms or at all. If the Company cannot raise additional funds when needed, its operations and prospects could be negatively affected.
- The Company's Earth Observation Solutions' satellite constellation, including the SAR technology and satellite bus size, are under design and development, have not been built or launched by it before and may not be completed on time or at all, may not work properly, and the costs associated with it may be greater than expected. There is technology, development and cost risk associated with the Company's Earth Observation Solutions' satellites that if not successfully managed will have a significant impact on the Company's ability to successfully deploy and commercialize its Earth Observation Solutions' business.
- Rapid and significant technological changes or advancements in competitors' offerings could render the Company's NextGen Earth Observation constellation and its Satellite Solutions offerings obsolete and impair its ability to compete.
- The Company is highly dependent on the services of Marc Bell, its co-founder and Chief Executive Officer, and if the Company is unable to retain Mr. Bell, as well as attract and retain key employees, qualified management, technical and engineering personnel, its ability to compete could be harmed.
- A failure to successfully finance, open and operate the Space Florida Facility could harm the Company's business, financial condition and results of operations. This expansion may not be achieved on time or within the Company's projected budget and may otherwise not provide the capability that it seeks.
- . If the Company fails to manage its future growth effectively, its business, prospects, operating results and financial conditon may be materially adversely effected.
- Rapid and significant technological changes or advancements in competitors' offerings could render the NextGen Earth Observation constellation and the Company's Satellite Solutions offerings obsolete and impair its ability to compete.
- The Company depends on its ability to generate a sustainable order rate for the satellite manufacturing operations and develop new technologies to meet the needs of its customers or potential new customers.
- The Company relies on third parties for a supply of equipment, satellite and other components, including semiconductor chip omponents, and services which creates risks to its operations. In addition, any future delays in delivery could adversely affect its financial performance and future prospects.
- The Company and its suppliers rely on complex systems and components, which involves a significant degree of risk and uncertainty in terms of operational performance and costs.
- The Company may be negatively affected by global economic conditions or geopolitical factors.
- The ongoing COVID-19 pandemic and future pandemics and health crises may disrupt the Company's operations and affect its ability to successfully complete the research and development of its NextGen Earth Observation constellation on a timely basis.
- Satellites are subject to construction and launch delays, launch failures, damage or destruction during launch, the occurrence of which can materially and adversely affect the Company's operations. The Company may not be able to secure the launch of its satellites successfully or in a timely manner. Loss of a satellite during launch could delay or impair the Company's ability to offer its services or reduce its expected potential revenues, and launch insurance, even if it is available, will not fully cover this risk.
- The Company is dependent on third-party launch vehicles to launch its satellites into space and any delay could have an adverse impact. Price increases from these third-party launch providers could negatively impact the Company's business model and profitability.
- The Company's products could fail to perform or could perform at reduced levels of service because of technological malfunctions or deficiencies, regulatory compliance issues, or events outside of its control, which would harm its business and reputation.
- The Company's satellites have a limited life and may fail prematurely, which would materially and adversely affect its business, prospects and potential profitability.
- The Company's business may be adversely affected if it is unable to protect its intellectual property from unauthorized use by third parties.
- Because the Company's satellites are complex and are deployed in complex environments, its satellites may have defects that are discovered only after full deployment to space, which could seriously harm the Company's business. The Company's customized hardware and software may be difficult and expensive to service, upgrade or replace.
- Security problems with the Company's networks, data processing systems, software products, and those systems or services of ts third-party providers may be vulnerable to security risks, could cause increased cyber-security protection costs and general service costs, harm its reputation, and result in liability and increased expense for litigation, regulatory fines and diversion of management time.
- Natural disasters could disrupt the Company's business, including its vehicle launch schedule.
- The Company's satellites may collide with space debris or another spacecraft, which could adversely affect its performance of any satellites it builds and places in orbit, including those satellites in its NextGen Earth Observation constellation.
- The Company's business involves significant risks and uncertainties that may not be covered by insurance.
- The Company's business is subject to extensive government regulation, which mandates how it may operate its business, may reduce or eliminate its business, and may increase its business costs and prevent its expansion into new markets.
- The Company may become involved in litigation, including securities class action litigation relating to the proposed business combination, that may materially adversely affect it.
- The Company identified material weaknesses in its internal control over financial reporting as of December 31, 2020 and, as aresult, the Company has determined that its disclosure controls and procedures were not effective as of December 31, 2020. If the Company is unable to remediate these material weaknesses, or if it identifies additional material weaknesses in the future orotherwise fails to maintain effective internal control over financial reporting, it may not be able to accurately or timely report its financial condition or results or operations, which may adversely affect its business, stock price and operating results.
- The Company has not yet applied for, and may not receive, certain regulatory approvals that are necessary to its business plan. The Company will rely on certain regulatory approvals to manufacture, launch, export, operate and transmit controls and data, the failure to obtain these approvals may impact its ability to provide certain goods and services. Foreign Ownership, Control or Influence could negatively impact its ability to obtain certain regulatory approvals.
- Future sales, or the perception of future sales, by the combined company or its stockholders in the public market following the Business Combination could cause the market price for the combined company's securities to decline.



Non-GAAP Financial Measures

This Presentation includes non-GAAP financial measures, such as Adjusted Gross Profit, Adjusted Gross Profit Margin, Adjusted EBITDA, Adjusted EBITDA Margin, Adjusted Free Cash Flow and Unlevered Adjusted Free Cash Flow, that have not been prepared in accordance with United States generally accepted accounting principles ("GAAP"). The non-GAAP measures in this Presentation may be different from non-GAAP calculations made by other companies. The recipient should be aware that the presentation of these measures may not be comparable to similarly-titled measures used by other companies. These measures may exclude items that are significant in understanding and assessing the Company's financial results. Therefore, these measures should not be considered in isolation or as an alternative to net income or other measures of financial performance or liquidity under GAAP. Please refer to the last slide of this Presentation for a reconciliation of such non-GAAP measures to their most directly comparable measures presented in accordance with GAAP. The Company is not providing a reconciliation of Adjusted Gross Profit Margin, Adjusted Free Cash Flow on a forward-looking basis to the most directly comparable measure prepared in accordance with GAAP because the Company is unable to provide this reconciliation without unreasonable effort due to the uncertainty and inherent difficulty of predicting the occu rrence, the financial impact, and the periods in which the adjustments may be recognized. For the same reasons, the Company is unable to address the probable significant of the unavailable information, which could be material to future results.

Adjusted Gross Profit and Adjusted Gross Profit Margin

We believe that the presentation of Adjusted Gross Profit and Adjusted Gross Profit Margin is appropriate to provide additional information to investors about our gross profit adjusted for certain non-cash items. Further, we believe Adjusted Gross Profit provides a meaningful measure of operating profitability because we use it for evaluating our business performance, making budgeting decisions, and comparing our performance against that of other peer companies using similar measures.

We define Adjusted Gross Profit as gross profit adjusted for (i) share-based compensation expense and (ii) depreciation and amortization. We define Adjusted Gross Profit Margin as Adjusted Gross Profit divided by Revenue.

There are material limitations to using Adjusted Gross Profit and Adjusted Gross Profit Margin. Adjusted Gross Profit does not take into account all items which directly affect our gross profit. These limitations are best addressed by considering the economic effects of the excluded items independently and by considering Adjusted Gross Profit in conjunction with gross profit as calculated in accordance with GAAP. The Adjusted Gross Profit discussion above is also applicable to Adjusted Gross Profit Margin.

Adjusted EBITDA and Adjusted EBITDA Margin

We believe that the presentation of Adjusted EBITDA and Adjusted EBITDA Margin is appropriate to provide additional information to investors about our operating profitability adjusted for certain non-cash items, non-routine items that we do not expect to continue at the same level in the future, as well as other items that are not core to our operations. Further, we believe Adjusted EBITDA and Adjusted EBITDA Margin provide a meaningful measure of operating profitability because we use them for evaluating our business performance, making budgeting decisions, and comparing our performance against that of other peer companies using similar measures.

We define Adjusted EBITDA as net income or loss adjusted for (i) interest, (ii) taxes, (iii) depreciation and amortization, (iv) share-based compensation expense, and (v) other non-recurring and/or non-cash items. We define Adjusted EBITDA Margin as Adjusted EBITDA divided by Revenue.

There are material limitations to using Adjusted EBITDA and Adjusted EBITDA Margin. Adjusted EBITDA does not take into account certain significant items, including depreciation and amortization, interest, taxes, and other adjustments which directly affect our net income or loss. These limitations are best addressed by considering the economic effects of the excluded items independently and by considering Adjusted EBITDA in conjunction with net income or loss as calculated in accordance with GAAP. The Adjusted EBITDA discussion above is also applicable to Adjusted EBITDA Margin.

Adjusted Free Cash Flow

We believe that the presentation of Adjusted Free Cash Flow is appropriate to provide additional information to investors about our ability to service and repay debt and other payment obligations, make other investments, and pay dividends.

We define Adjusted Free Cash Flow as cash flows from operating activities less cash outlays related to capital expenditures (which primarily relate to purchases of property, plant and equipment) adjusted for other payments or receipts that may mask our operating results or business trends. As a result, subject to the limitations described below, Adjusted Free Cash Flow is a useful measure of our cash flow attributable to our normal business activities, as well as our ability to service and repay debt and other payment obligations, make other investments, and pay dividends.

Adjusted Free Cash Flow adjusts for cash items that are ultimately within management's discretion to direct, and therefore, may imply that there is less or more cash that is available than the most comparable GAAP measure. Adjusted Free Cash Flow is not intended to represent residual cash flow for discretionary expenditures since debt repayment and other payment obligation requirements and other non-discretionary expenditures are not deducted. These limitations are best addressed by using Adjusted Free Cash Flow in combination with the GAAP cash flow numbers.

Unlevered Adjusted Free Cash Flow

We define Unlevered Adjusted Free Cash Flow as Adjusted Free Cash Flow adjusted for cash interest paid. As a result, subject to the limitations described below, Unlevered Adjusted Free Cash Flow is a useful measure of our cash available to service and repay debt and other payment obligations, make other investments, and pay dividends. Unlevered Adjusted Free Cash Flow adjusts for contractual interest and other obligation payments as well as cash items that are ultimately within management's discretion to direct, and therefore, may imply that there is less or more cash that is available than the most comparable GAAP measure. Unlevered Adjusted Free Cash Flow is not intended to represent residual cash flow for discretionary expenditures since debt repayment and other payment obligation requirements and other non-discretionary expenditures are not deducted. These limitations are best addressed by using Unlevered Adjusted Free Cash Flow in combination with the GAAP cash flow numbers.



Non-GAAP Financial Measures – Reconciliations

(\$ in thousands)

Adjusted Gross Profit

	<u>FY2020A</u>
Gross profit	\$8,019
Depreciation and amortization	1,719
Share-based compensation expense	195
Adjusted Gross Profit	\$9,933
Revenue	\$24,879
Gross Profit Margin	32.2%
Adjusted Gross Profit Margin	39.9%

Adjusted EBITDA	
	<u>FY2020A</u>
Net loss	(\$10,455)
Interest expense, net	1,216
Benefit from income taxes	(184)
Depreciation and amortization	2,934
Share-based compensation expense	1,194
Other expense	4
Adjusted EBITDA	(\$5,291)
Revenue	\$24,879
Net loss / Revenue	(42.0%)
Adjusted EBITDA Margin	(21.3%)

Adjusted Free Cash Flow

Net cash used in operating activities	<u>FY2020A</u> (\$11,474)
Capital expenditures	(7,325)
Adjusted Free Cash Flow	(\$18,799)
Unlevered Adjusted Free Cash Flow	
Unlevered Adjusted Free Cash Flow	<u>FY2020A</u>
Unlevered Adjusted Free Cash Flow Adjusted free cash flow	<u>FY2020A</u> (\$18,799)

